# Rival None.... Ravel a Class Apart.











# PRODUCT PROFILE


Pioneer in Entrance Automation Technology



+91 84510 07936 / +91 93249 67657 +91 84509 59593

projectsales@pixeltechsecurity.com sales@pixeltechsecurity.com dealersales@pixeltechsecurity.com

www.pixeldistributor.com







# RAVEL **GROUP OF COMPANIES**





#### Ravel Hiteks Pvt. Ltd

Peristanc Pump



Valvelese Pheton | Syringe Pump Semi Artersatic Filling Station



#### Ravel Electronics Ltd, UK

Addressable & Conventional Fire Detection System Agent Release system | Fireman Talephore System Volce Ovacuados system ( KPT - Gloud Monitoring



## Ravel Americas Inc.

Accressable & Conventional Fire Detection System Agent Felesse system (Fireman Telephore System Wive Braveston system (ICT - Cloud Mynkining



#### Ravel Electronics Pvt. Ltd

Addressable & Conventional Fire Detection System Agent Release system | Fireman Telephone System Voice Every etimo systems IIOE - Cloud Monisoring



#### Ravel Movement Control

Boom Barner | Tripod | Flag Barner DFMD | Bolland | Emergency Exit Light Parking Management System



2019

#### Sunlux Technovations

Fault Tolerant Control System for Defence & Industrial Sector | Inclusor, 4.0 Solution BNS & IOT datemays (Intelligent Science)



# **PEDESTRIAN**

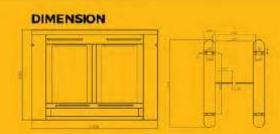
SPEEDSTILE





RMC **PSS** 160

#### **FEATURES**









# PEDESTRIAN SPEEDSTILE





RMC PSS 102 Swing Type Speedstile is ergonomically and aesthetically & built thus offering alluring design of sophistication. The designed concept is such that it offers the scope for customization depending on the application that it is desired for. The extent is more than explicit to engage with its customer's ideas and an architect's desire to deliver complimenting designs to their architecture is in its complementing products and solutions



# PEDESTRIAN TRIPOD TURNSTILE





RMC PTT 200 These compact design tripods offer an adequate entrance control facilitation where the basic of security are essentially practiced. Drop arm function with automatic restoration add to the ease of own ship. These are widely used in BPL's, Controlled entrance to factories and small establishments etc.

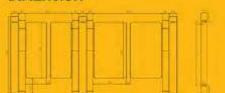
#### **FEATURES**

Stank Daugn

24 V Stushfield Of Motor

MEET NO 10 10 million cycles

#### DIMENSION



#### FEATURES

Comparer Guide

Motoriver with practic position feedback

Automatic Drop Arm feature









# **PEDESTRIAN**





**RMC** PTS 900

The Multi functional Swing Gate is designed for varied application involving Pedestrian , Two Wheeler & Material Movement .There are ergonomically & aesthetically designed with side railings for clear demarcation of the passage so as to offer easy movement in an access controlled environment.



# **PEDESTRIAN**

# **FULL HEIGHT TURNSTILE**



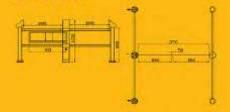




Full height turnstiles find a perfect fit where a equilibrium in security and access control is expected . These are offered in Stainless Steel and Mild Steel construction with choice of colors if required to match site aesthetics.

#### **FEATURES**

#### DIMENSION



#### **FEATURES**







## **PEDESTRIAN**

## RETRACTABLE FLAP GATE





RMC PRS **30E** 

Retractable flap barriers with innovative oval design are the front runners when it comes to equip costumers premises with basic luxury. These flap barrier offer high throughput in access controlled environment and sophistication.



# **VEHICLE BOOM BARRIER**







The Vehicle Barrier Gate is very simple yet elegantly designed with dual tone Powder coat option of yellow and grey that makes it stand out in bright as well as poorly lit dark envi ran ment. It stands attentive for multiple operations and vehicular access control.

#### **FEATURES**

#### DIMENSION



#### **FEATURES**





# VEHICLE **BOOM BARRIER**







These barriers are designed to offer fastest opening/closing times for making effective us of infrastructure in todays ever charging times. From Tolls to ETC lanes, Markets to Movie halls these barriers are ideal choice for customers where time is money.



# VEHICLE







The placement of crash-rated bollards requires careful consideration & Planning and deep understanding of the perceived threats. These are dictated by the location, type of facility secured etc.

#### **FEATURES**

# DIMENSION

#### **FEATURES**







## SCANNING

## **BAGGAGE SCANNER**





RMC 500 300 The Ravel Movement Control's Article Scanners are simple, elegant and thoughtfully designed to address scanning of baggage of caried sizes and dimensions. These are extremely important these days to ensure safety of people and property and to secure a facility from allowing entry of dangerous and un- authorised objects.



## SCANNING

#### DFMD





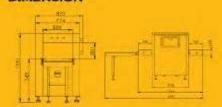
# RMC DFMD

Walk-through Metal Detector is simple, elegant and thoughtfully designed to address scanning of people for metal objects being carried in their person. These are extremely important these days to unsure un-authorized metal objects are not carried into or out a facility. It could be deployed to scan people entering a Mall or Hotel.

#### **FEATURES**

Various turned sizes
Single & Dual Energy options
AERB certified
hate and best to use

#### DIMENSION



#### FEATURES

Semurik Beady Options of cosy & thermal terms mon

Opeloes of acts & thermal terms munitating







# SCANNING HHMD





# RMC HMD LSV007

The Handheld Metal Detector is simple, elegant and ergonomically designed to address scanning of people for metal objects being carried in person. These are extremely important these days to unsure un-authorized metal objects are not carried into or out a facility. These are used for effective screening of people from close proximity for maximum security and effectiveness.



## **PARKING**

# MANAGEMENT & GUIDANCE SYSTEM





RMC PMS PGS Parking Management System is for managing pay to park parking lots, both hourly and season parkers. This is composed of Entry Station, Exit Station, Barrier, MPS (Manual Pay Station), Loop Detector, software and other optional devices. Parking Guidance System is an open data solution that provides 24/7 information about the avail ability of a parking space

#### **FEATURES**

Light Weight High sensitivity Robust Gesign Long Jestion

#### DIMENSION



#### **FEATURES**

Pnd to End Salution
Com Research and development
Contomised Salutions
Lost strective

